

Profit from the Eagle Advantage®

# **Specification Sheet**

#### **Short Form Specifications**

Solid Gowning Benches: 9"- and 12"-wide 300 series stainless solid benches. #4 brush or electropolished finish. Flanged foot plates. 36" to 84" length. 90° downturn on each end.

Wire Gowning Benches: 14"-deep wire bench in 36" to 72" length. 62% laminar flow. Electropolished stainless or chrome plated. Triangular foot plates mounted to 1"-diameter legs.

Gowning Benches with Standard Undershelf: 18"-wide, 300 series stainless steel, 36" to 72" in length. #4 brush finish or electropolished seat. Solid or perforated seat. 34" x 1" centered perforation pattern. 18"-tall posts with triangular foot plates. One 14"-wide undershelf is standard, with additional shelves optional.







gowning bench with standard undershelf and perforated seat, shown with additional undershelf and dividers

## **EAGLE GROUP**

100 Industrial Boulevard, Clayton, DE 19938-8903 USA

Phone: 302-653-3000 • Fax: 302-653-2065

www.eaglegrp.com

Foodservice Division: Phone 800-441-8440 MHC/Retail Display Divisions: Phone 800-637-5100

For custom configuration or fabrication needs, contact our **SpecFAB® Division**. Phone: 302-653-3000 • Fax: 302-653-2065 • e-mail: quotes@eaqlegrp.com

Item No.: \_\_\_\_\_\_
Project No.: \_\_\_\_\_
S.I.S. No.: \_\_\_\_\_

# **Gowning Benches**

MODELS:		
<b>□</b> <i>CRB09*</i>	□ W14*	<b>□</b> 14368
□ CRB12*	□ PCRB18*	<b>1448</b> 3
☐ CRR1Q*	□ \$D1 <i>1</i> -4\$	TI 1/60

#### **Solid Gowning Benches**

- Seats: Front and rear feature a rolled edge, with ends turned down 90°. 14 gauge type 304 stainless steel. Stainless steel channels run underside for added stability. 500-lb. (227 kg) weight capacity.
- Legs: 1%" (41mm)-diameter, 17" (432mm) high, 16 gauge type 304 stainless steel. 12"-wide benches, that are 72" (1829mm) and longer, consist of six legs. Legs joined by stainless steel front-to-back crossbracing. Legs recessed in gussets that are joined to channels that run underside seat.
- Foot plates: Heavy gauge stainless steel, flanged. Allows for bench to be bolted to floor if desired.

#### Wire Gowning Benches

- Seats: 14" (356mm) wide.
- Legs: 1" (25mm) diameter posts, 18" (457mm) high, 16 gauge type 304 stainless steel.
- Foot plates: 13 gauge stainless steel, triangular. Allows for bench to be bolted to floor if desired.
- Channel frame: 1" (25mm)-square channel, 14 gauge stainless steel.

#### **Gowning Benches with Standard Undershelf**

- Seats: Front and rear feature a rolled edge, with ends turned down 90°. Electropolished and stainless steel finish available on all seats. 500-lb. (227 kg) weight capacity.
- Perforated seats: 18" (457mm) wide. ¾" (19mm) perforations on 1" (25mm) centers, allowing a 40% laminar flow.
- Solid seats: 18" (457mm) wide. 14 gauge type 304.
- Legs: 1" (25mm) diameter posts, 18" (457mm) high, 16 gauge type 304 stainless steel. 72" (1829mm) benches consist of six legs.
- Foot plates: 13 gauge stainless steel, triangular. Allows for bench to be bolted to floor if desired.
- Undershelf: Features patented Quad-Truss® design (patent #5,390,803). 14" x 36" (356 x 914mm) wire shelf, type 304 stainless steel. 72" (1829mm) benches consist of two 14" x 36" (356 x 914mm) wire shelves with S-hooks.

EG04.03 Rev. 11/15

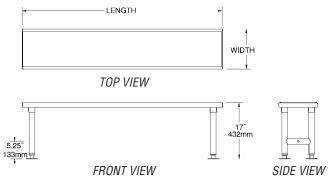
<sup>\*</sup> See charts on back for complete model numbers.



Item No.:	
Project No.:	
S.I.S. No.:	

# **Gowning Benches**

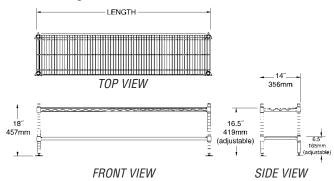
## **Solid Gowning Benches**



electropolished model #	stainless steel model #			length in. mn		weight lbs. k	
CRB0936EP	CRB0936	9″	229	36"	914	26	11.8
CRB0948EP	CRB0948	9"	229	48"	1219	32	14.5
CRB0960EP	CRB0960	9″	229	60"	1524	39	17.6
CRB0972EP	CRB0972	9″	229	72″	1829	46	20.9
CRB1236EP	CRB1236	12"	305	36"	914	30	13.6
CRB1248EP	CRB1248	12"	305	48"	1219	40	18.1
CRB1260EP	CRB1260	12″	305	60"	1524	50	22.7
CRB1272EP *	CRB1272 *	12"	305	72"	1829	60	27.2
CRB1284EP *	CRB1284 *	12″	305	84"	2134	70	31.8

<sup>\*</sup> Comes with six legs.

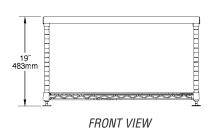
## Wire Gowning Benches

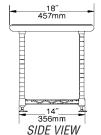


chrome	stainless steel	wic	dth	len	length		weight	
model #	model #	in.	mm	in.	mm	lbs.	kg	
W1436-GBC	W1436-GBS	14"	356	36"	914	15	6.8	
W1448-GBC	W1448-GBS	14"	356	48"	1219	19	8.6	
W1460-GBC	W1460-GBS	14"	356	60"	1524	25	11.3	
W1472-GBC	W1472-GBS	14"	356	72″	1829	30	13.6	

# 18" 457mm

TOP VIEW





# Gowning Benches with Standard Undershelf

with Perforated Seat		with Solid Seat								
•	electropolished model #	stainless steel model #	electropolished model #	stainless steel model #		dth mm	len in.	gth mm		ght kg
	PCRB1836EP	PCRB1836	CRB1836EP	CRB1836	18″	457	36″	914	38	17.2
	PCRB1848EP	PCRB1848	CRB1848EP	CRB1848	18″	457	48"	1219	43	19.5
	PCRB1860EP	PCRB1860	CRB1860EP	CRB1860	18″	457	60"	1524	49	22.0
	PCRB1872EP	PCRB1872	CRB1872EP	CRB1872	18″	457	72"	1829	55	24.9

# **Options for Gowning Benches with Standard Undershelf**

## Stainless Steel Dividers

	length		he	ight	weight		
model #	in.	mm	in.	mm	lbs.	kg	
SD14-4S	14"	356	4″	102	8.0	0.4	

#### Additional Stainless Steel Undershelves\*

	wi	dth	len	gth	weight		
model #	in.	mm	in.	mm	lbs.	kg	
1436S *	14″	356	36"	914	8	3.6	
1448S	14"	356	48"	1219	10	4.6	
1460S	14"	356	60"	1524	14	6.4	

<sup>\*</sup> Two #1436S undershelves required for 72" (1829mm)-long benches.

#### **EAGLE GROUP**

100 Industrial Boulevard, Clayton, DE 19938-8903 USA

Phone: 302-653-3000 • Fax: 302-653-2065

www.eaglegrp.com

Foodservice Division: Phone 800-441-8440

MHC/Retail Display Divisions: Phone 800-637-5100

Printed in U.S.A. ©2015 by Eagle Group

Rev. 11/15